
Second Quarter Fiscal 2024

Financial results and highlights

For the three months ended March 31, 2024 and 2023

May 1, 2024

CGI



Forward-Looking Information and Statements

Our presentations contain "forward-looking information "within the meaning of Canadian securities laws and "forward-looking statements" within the meaning of the United States Private Securities Litigation Reform Act of 1995 and other applicable United States safe harbours. All such forward-looking information and statements are made and disclosed in reliance upon the safe harbour provisions of applicable Canadian and United States securities laws. Forward-looking information and statements include all information and statements regarding CGI's intentions, plans, expectations, beliefs, objectives, future performance, and strategy, as well as any other information or statements that relate to future events or circumstances and which do not directly and exclusively relate to historical facts. Forward-looking information and statements often but not always use words such as "believe", "estimate", "expect", "intend", "anticipate", "foresee", "plan", "predict", "aim", "seek", "strive", "potential", "continue", "target", "may", "might", "could", and similar expressions and variations thereof. These information and statements are based on our perception of historic trends, current conditions and expected future developments, as well as other assumptions, both general and specific, that we believe are appropriate in the circumstances. Such information and statements are, however, by their very nature, subject to inherent risks and uncertainties, of which many are beyond the control of CGI, and which give rise to the possibility that actual results could differ materially from our expectations expressed in, or implied by, such forward-looking information or forward-looking statements. These risks and uncertainties include but are not restricted to: risks related to the market such as the level of business activity of our clients, which is affected by economic and political conditions, additional external risks (such as pandemics, armed conflict, climate-related issues and inflation) and our ability to negotiate new contracts; risks related to our industry such as competition and our ability to develop and expand our services to address emerging business demands and technology trends (such as artificial intelligence), to penetrate new markets, and to protect our intellectual property rights; risks related to our business such as risks associated with our growth strategy. including the integration of new operations, financial and operational risks inherent in worldwide operations, foreign exchange risks, income tax laws and other tax programs, the termination, modification, delay or suspension of our contractual agreements, our expectations regarding future revenue resulting from bookings and backlog, our ability to attract and retain qualified employees, to negotiate favourable contractual terms. to deliver our services and to collect receivables, to disclose, manage and implement environmental, social and governance (ESG) initiatives and standards, and to achieve ESG commitments and targets, including without limitation, our commitment to net-zero carbon emissions, as well as the reputational and financial risks attendant to cybersecurity breaches and other incidents, including through the use of artificial intelligence, and financial risks such as liquidity needs and requirements, maintenance of financial ratios, interest rate fluctuations and changes in creditworthiness and credit ratings; as well as other risks identified or incorporated by reference in our presentations, in CGI's quarterly MD&A and in other documents that we make public, including our filings with the Canadian Securities Administrators (on SEDAR+ at www.sedarplus.ca) and the U.S. Securities and Exchange Commission (on EDGAR at www.sec.gov). Unless otherwise stated, the forward-looking information and statements contained in our presentations are made as of the date hereof and CGI disclaims any intention or obligation to publicly update or revise any forward-looking information or forward-looking statements, whether as a result of new information, future events or otherwise, except as required by applicable law. While we believe that our assumptions on which these forward-looking information and forward-looking statements are based were reasonable as at the date hereof, you are cautioned not to place undue reliance on these forward-looking information or statements. Furthermore, you are reminded that forward-looking information and statements are presented for the sole purpose of assisting investors and others in understanding our objectives, strategic priorities and business outlook as well as our anticipated operating environment. You are cautioned that such information may not be appropriate for other purposes. Further information on the risks that could cause our actual results to differ significantly from our current expectations may be found in section titled Risk Environment of CGI's quarterly MD&A, which is incorporated by reference in this cautionary statement. We also caution that the above-mentioned risks and the risks disclosed in CGI's quarterly MD&A and other documents and filings are not the only ones that could affect us. Additional risks and uncertainties not currently known to us or that we currently deem to be immaterial could also have a material adverse effect on our financial position, financial performance, cash flows, business or reputation

Please refer to the "Investors" section of CGI's website at www.cgi.com to consult disclosure documents used by management when discussing CGI's financial results with investors and analysts.

All amounts are in Canadian dollars unless otherwise indicated.

Non-GAAP and Other Key Performance Measures Definitions

Non-GAAP financial measures and ratios used in this presentation: Constant currency revenue growth, adjusted EBIT, adjusted EBIT margin, net debt, net debt to capitalization ratio, return on invested capital (ROIC), net earnings excluding specific items, net earnings margin excluding specific items, and diluted earnings per share excluding specific items. CGI reports its financial results in accordance with International Financial Reporting Standards (IFRS). However, management believes that these non-GAAP measures provide useful information to investors regarding the company's financial condition and results of operations as they provide additional measures of its performance. These measures do not have any standardized meaning prescribed by IFRS and are therefore unlikely to be comparable to similar measures presented by other issuers and should be considered as supplemental in nature and not as a substitute for the related financial information prepared in accordance with IFRS. Key performance measures used in this presentation: cash from operating activities as a percentage of revenue, bookings, book-to-bill ratio, backlog, days sales outstanding (DSO), earnings before income taxes margin and net earnings margin.

The descriptions of these non-GAAP measures (and reconciliations to their closest IFRS measures) and ratios and other key performance measures can be found on pages 3, 4 and 5 of our Q2-F2024 MD&A which is posted on CGI's website, and filed with SEDAR+ at www.sedarplus.ca and EDGAR at www.sec.gov. Reconciliations are also included in the Q2 F2024 earnings' press release.

Note: All figures in Canadian dollars



George D. Schindler

President and Chief Executive Officer



Steve Perron

Executive Vice-President and Chief Financial Officer

Financial highlights: Q2 F2024

vs **Q2 F2023**

Revenue	\$3.74B	A	0.7%
Constant currency revenue growth ¹		_	0.0%
Earnings before income taxes	\$577M	A	2.3%
Earnings before income taxes margin ²	15.4%		20 bps
Adjusted EBIT ¹	\$628M	A	4.6%
Adjusted EBIT margin ¹	16.8%		60 bps
Net earnings	\$427M	A	1.8%
Net earnings margin ²	11.4%		10 bps
Net earnings excluding specific items ¹	\$459M	A	5.6%
Net earnings margin excluding specific items ¹	12.3%		60 bps
Diluted EPS	\$1.83	A	4.0%
Diluted EPS excluding specific items ¹	\$1.97	A	8.2%

¹⁾ Non-GAAP measures defined in the Key Performance Measures section of the Q2-F2024 MD&A, including references to reconciliations to their closest IFRS measure when applicable, which are also in the Q2 F2024 earnings' press

²⁾ Defined in the Key Performance Measures section of the Q2-F2024 MD&A.

CEO remarks

"In the quarter, our team continued to deliver shareholder value with strong net earnings and cash generation, even as some client industries continued to face uncertain economic conditions," said George D. Schindler, President and Chief Executive Officer. "Through CGI's portfolio of end-to-end service offerings, which are designed to deliver tangible and trusted business outcomes, we continue to partner with clients to bring value now and to position CGI for future profitable growth opportunities."

Talent profile

90,000

Consultants & Professionals

(1,000)

year-over-year decrease

87%

are shareholders through our Share Purchase Plan

A culture of ownership

Balanced delivery model

62% Proximity

38% Global delivery centers (23% offshore)

35%

identify as female

+60 basis points yearover-year

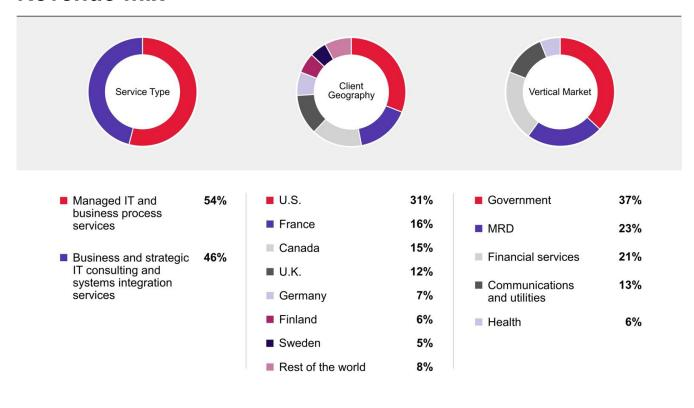
Revenue performance: Q2 F2024

(in millions of dollars and % of revenue)

Revenue

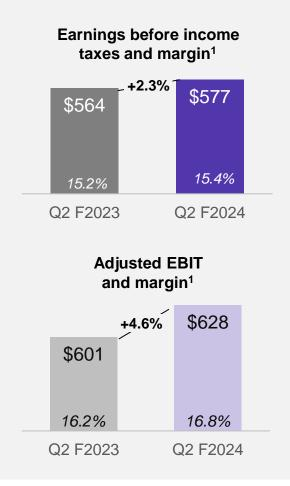


Revenue mix



Financial highlights: Q2 F2024

(in millions of dollars and % of revenue)







Demand for end-to-end services driving bookings Book-to-bill ratio 113% for the last twelve months

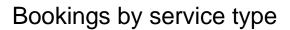
Q2 F2024 bookings¹

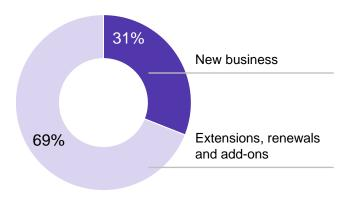
Q2 F2024 Book-to-bill ratio¹

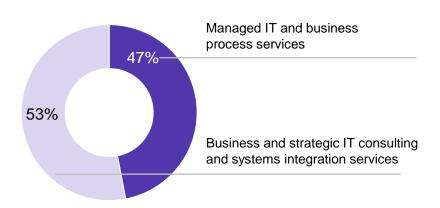
\$3.8B

100.4%

Bookings by contract type







Segmented Results

	Q2 F2024			Q2 F2023		
In millions of CAD	Revenue	Adjusted EBIT ¹		Revenue	Adjusted EBIT ¹	
	\$	\$	%	\$	\$	%
Western and Southern Europe	682.7	104.3	15.3%	714.5	119.3	16.7%
U.S. Commercial and State Government	597.8	79.6	13.3%	574.9	64.1	11.2%
Canada	516.7	122.0	23.6%	530.1	115.3	21.7%
U.S. Federal	496.3	75.2	15.2%	489.0	71.9	14.7%
Scandinavia and Central Europe	433.1	49.0	11.3%	441.9	46.5	10.5%
U.K. and Australia	402.2	64.5	16.0%	368.3	55.3	15.0%
Asia Pacific	234.2	72.5	31.0%	225.8	70.8	31.4%
Finland, Poland and Baltics	217.0	30.6	14.1%	220.6	31.2	14.2%
Northwest and Central-East Europe	205.8	30.8	15.0%	197.1	26.4	13.4%
Eliminations	(45.0)			(47.0)		
Total CGI	3,740.8	628.5	16.8%	3,715.3	600.8	16.2%

Other Financial Metrics

Cash from operating activities

Q2 F2024

\$502M

13.4% of revenue¹

Prior year period \$469M

Last 12 months

\$2.1B

14.6% of revenue¹

Prior year period \$2.0B

Capital structure ratios

Return on Invested Capital²

15.9%

▲ versus 15.6% in prior year period

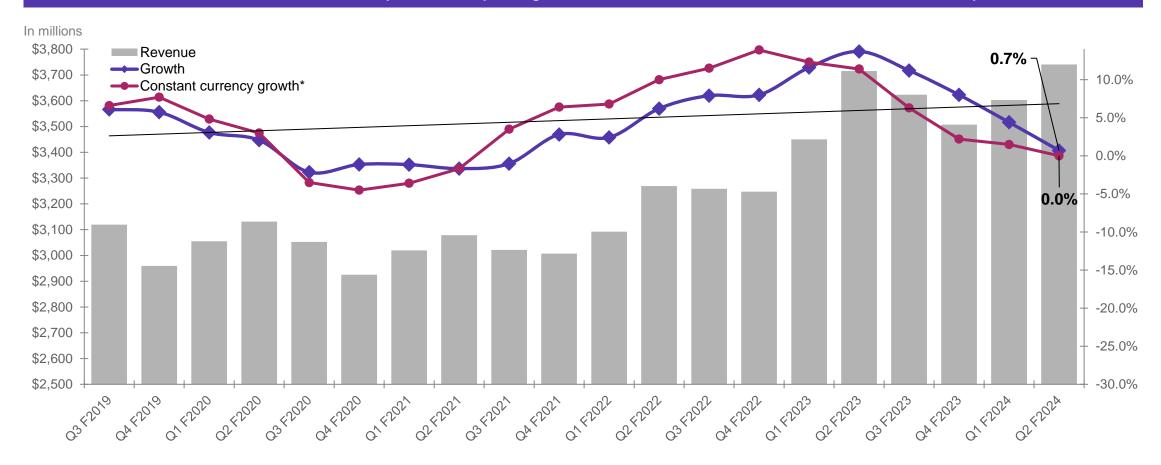
Net Debt to Capitalization²

16.4%

▼ versus 24.0% in prior year period

Revenue Trend

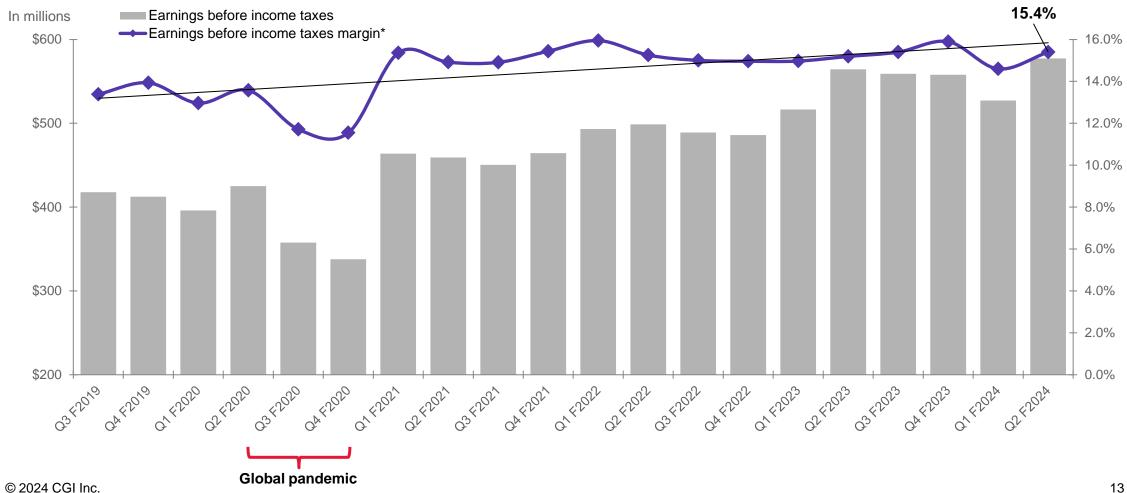
Revenue of \$3,741 million, year-over-year growth of 0.7% or 0.0%* on a constant currency basis



¹²

Earnings Before Income Taxes and Margin* Trend

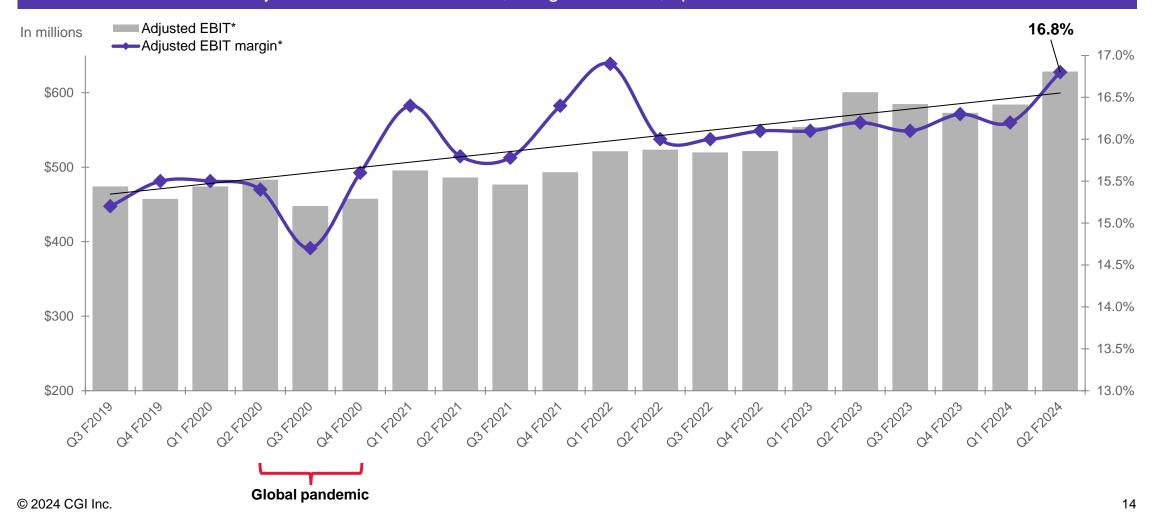
Earnings before incomes taxes of \$577 million; margin of 15.4%, up 20 basis from Q2 F2023



^{*} Earnings before income taxes margin is a key performance measure for which we provide more details in the Q2-F2024 MD&A.

Adjusted EBIT* and Margin* Trend

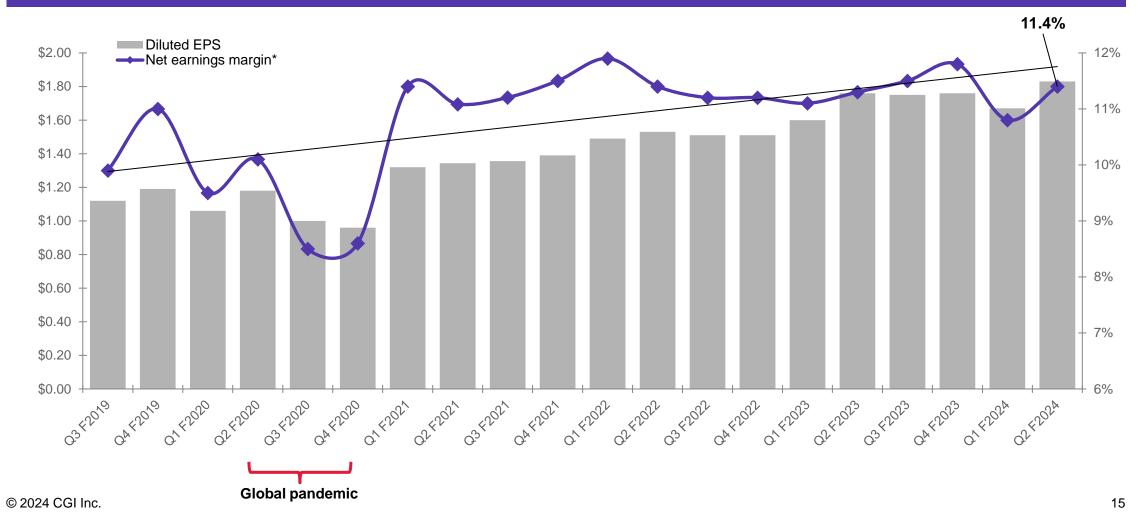
Adjusted EBIT of \$628 million; margin of 16.8%, up 60 basis from Q2 F2023



^{*} Adjusted EBIT and adjusted EBIT margin are non-GAAP measures for which we provide the reconciliation to their closest IFRS measure in the Q2-F2024 MD&A, which are also in the Q2 F2024 earnings' press release.

Net Earnings Margin* and Diluted EPS Trend

Net earnings of \$427 million – diluted EPS of \$1.83, up 4.0% from Q2 F2023

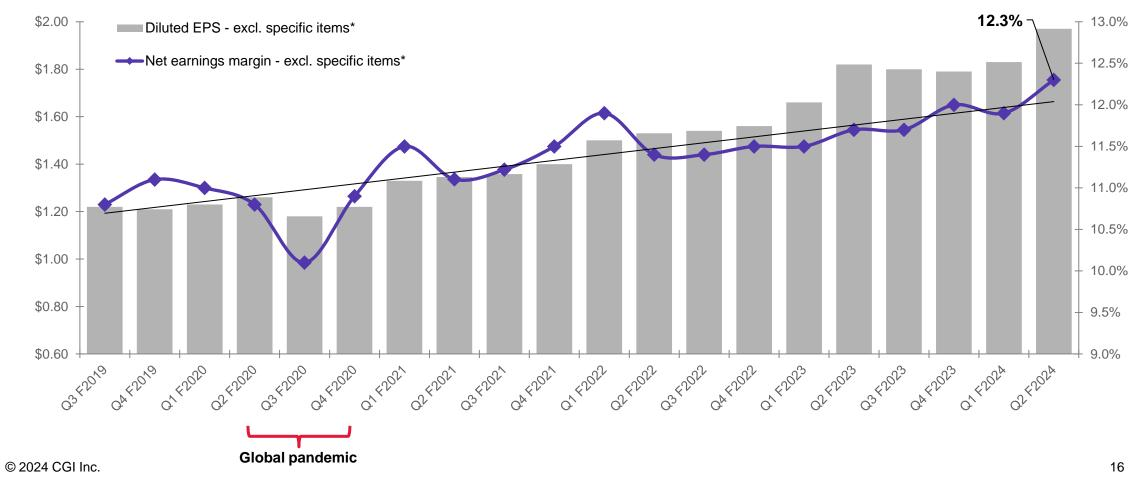


^{*} Net earnings margin is a key performance measure for which we provide more details in the Q2-F2024 MD&A.

Net Earnings Margin* and Diluted EPS* Trend

Excluding specific items*

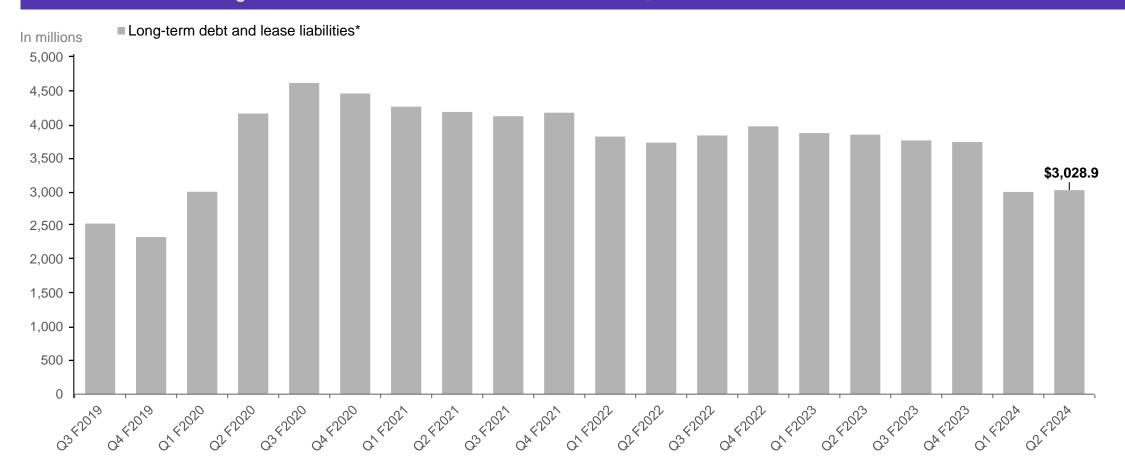
Net earnings excluding specific items of \$459 million – diluted EPS of \$1.97 excluding specific items, up 8.2% from Q2 F2023



^{*} Net earnings, net earnings margin and diluted EPS, all excluding specific items, are non-GAAP measures for which we provide the reconciliation to their closest IFRS measure in the Q2-F2024 MD&A, which are also in the Q2 F2024 earnings' press release.

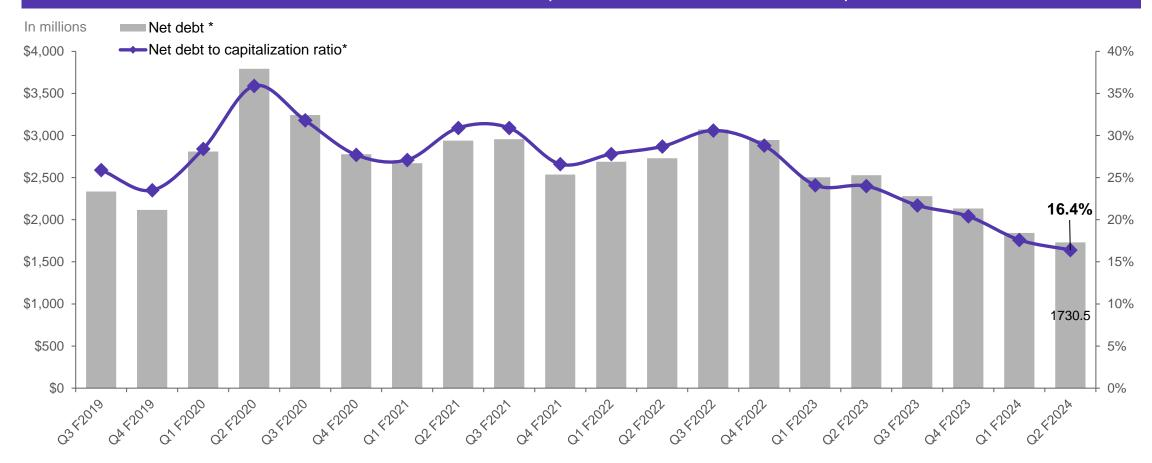
Long-Term Debt and Lease Liabilities* Trend

Long-term debt and lease liabilities at \$3.03 billion, down \$0.82 billion from Q2 F2023



Net Debt* Trend

Net debt at \$1.73 billion or 16.4% net debt to capitalization ratio, down 760 basis points from Q2 F2023



Annual ESG targets, progress and achievements* (as at September 30, 2023)

Our goal: To be recognized by our stakeholders as an engaged, ethical, and responsible corporate citizen



Climate priority

- Target: Net-zero emissions
 - 38% reduction of CO₂ emissions since 2019
 - 44% of total energy from renewable sources
- Target: 100% renewable electricity in all our data centers
 - 99.5% of data center electricity from renewable sources

ട്ടട്ട് SOCIAL

People priority

Diversity

Achieve the same level of diversity representation at the leadership levels as the company population as a whole by **2025**

- 44% SBU Presidents who are women
- 71 voluntary member resource groups

Education

Reach twice as many program participants for our education and mentoring programs as CGI members by 2023

~204,500 STEM and educational programs beneficiaries

Communities priority

Pro bono

100% of business units to implement pro bono projects by **2026**

- 47% of business units implemented pro bono projects
- Over 19,000 members engaged

GOVERNANCE

Data privacy and security

- Operating under approved Binding Corporate Rules (considered the 'Gold' standard for data transfer)
- · Annual security training and acknowledgement by our members including subcontractors

Management Foundation

Over 47 years of best practices guiding CGI's management on alignment of principles to ensure consistent and successful delivery of services

Enterprise risk management

Embedded in our strategic planning process, and continuously monitored and reassessed each quarter

Human rights

Committed to respecting human rights in accordance with United Nations, guidelines and in alignment with our company values

Ethics

Annual acknowledgement by our members—90% compliance**

• Procurement

- · Third-party management framework including compliance to ethics
- 70% of significant suppliers assessed on environmental and social criteria by 2025
 - 65% of our significant suppliers were evaluated by EcoVadis

Board Composition

Board diversity by geography, diversity by domain and diversity by gender (comprised of 43% women***)

^{*}CGI's ESG reports are published annually; for additional information please refer to our 2023 ESG report.

^{**}Excludes members on leave and those who have completed it after September 30, 2023.

^{***}As of March 31, 2024

Contact our investor relations team to continue the conversation

Kevin Linder

Senior Vice-President, Investor Relations kevin.linder@cgi.com +1-905-973-8363

Christina Leclerc

Director, Investor Relations christina.leclerc@cgi.com +1-514-978-5448

IR@cgi.com

For more information: cgi.com/investors



